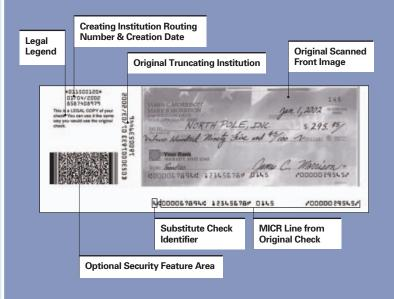
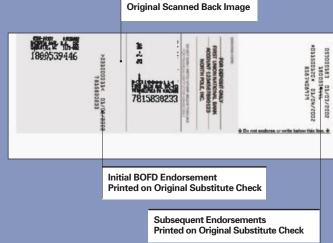
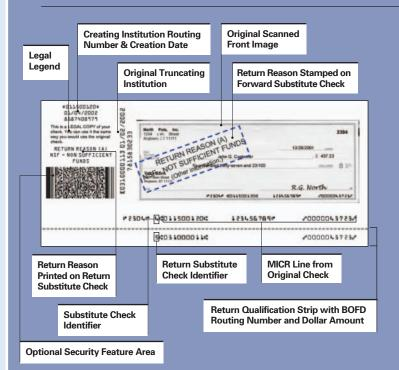
Anatomy of a substitute check





Forward Substitute Check-Front (Figure 5)

Forward Substitute Check-Back (Figure 6)



Original Scanned Back Image



abstitute official for ficturi

Subsequent Endorsements Printed on Original Substitute Check for Return

Return Substitute Check–Front (Figure 10)

Return Substitute Check–Back (Figure 11)

© ASC X9, Inc. Figures 5, 6, 10 and 11 of this material are reproduced with the permission of Accredited Standards Committee X9, Inc. – Financial Industry Standards* from their – Draft Standard for Trial Use (DSTU) X9.90-2003 – Specifications for an Image Replacement Document – IRD. No other party may copy any part of this material or reproduce it in any form including on electronic retrieval systems, Internet, a public network, by satellite or otherwise. This document is being made available to the FEDFARA RESERVE BANKS' websites with the permission of ASC X9, Inc. for the purpose of informing banks and the public about important attributes of the substitute check. Copies of all ANSI X9 standards, technical reports or draft standards for trial use can be purchased from X9 Online. Go to www.x9.org, click on BOOKSTORE, then on Electronic Standards Store.

* Accredited by the American National Standards Institute

FedFocus is published on behalf of Federal Reserve Financial Services by the Federal Reserve Bank of Chicago, 230 South LaSalle Street, Chicago, Illinois 60604

The Financial Services logo, "Fedlimage" and "FedLine" are either registered or unregistered trademarks or service marks of the Federal Reserve Banks. A complete list of marks owned by the Federal Reserve Banks is available at frbservices.org. Testimonials are reflective of individual experiences. All customers may not experience the same results.

©2004 by Federal Reserve Banks. All rights reserved.